## Wednesday 6<sup>th</sup> January 2021 <u>T:</u> Can I create a timeline?





Tell someone in your household, two important facts you have learned today about the Egyptian pyramids.



## Today's task:

Create a timeline to show when the different pyramids were built. Have a go at researching the dates. The answers are on the next slide.

## From Mastaba to Pyramid

Read the description of types of pyramid. Match each description with the drawing.

True Puramid
--------------

The tomb was built on a square base. The steps were filled and faced with limestone, giving it a smooth surface.

Built

#### Step Pyramid

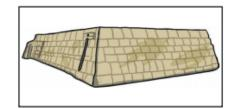
Layers were added to the mastaba, giving it the appearance of a four-sided staircase.

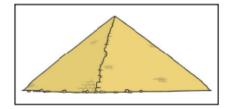
Built \_\_\_\_\_

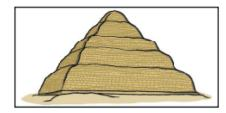
#### Mastaba

A flat-topped, rectangular building was erected over a burial chamber.

Built \_\_\_\_\_







Find out when these were built. Cut them out and put them on a timeline.

# From Mastaba to Pyramid

Read the description of types of pyramid. Match each description with the drawing.

### True Pyramid

The tomb was built on a square base. The steps were filled and faced with limestone, giving it a smooth surface.

Built 2575BC

### Step Pyramid

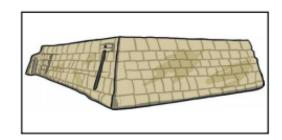
Layers were added to the mastaba, giving it the appearance of a four-sided staircase.

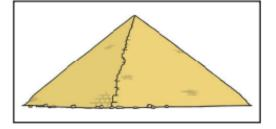
Built 2670BC

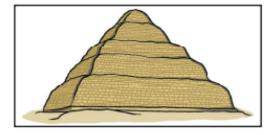
#### Mastaba

A flat-topped, rectangular building was erected over a burial chamber.

Built 2780BC





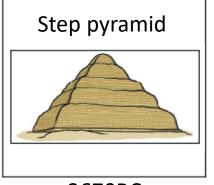


Find out when these were built. Cut them out and put them on a timeline.

Here is what your timeline should look like. Once you have drawn a picture of each pyramid, write a short description next to it.

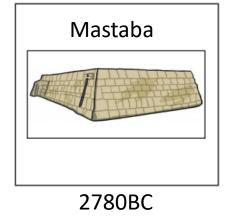
# From Mastaba to Pyramid

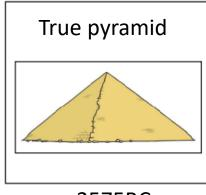
#### Timeline



2670BC







2575BC